















# WoodC.A.R. - Wood-based materials for functional vehicle structures

Christian Kurzböck, Thomas Jost, Virtual Vehicle Priv.-Doz. Dr. Ulrich Müller, Institut für Holztechnologie und Nachwachsende Rohstoffe / Universität für Bodenkultur Wien DI Dr. Florian Feist, Vehicle Safety Institute TUGraz Dr.-Ing. Stefan Hartmann, DYNAmore GmbH

FFG - COMET K-Project Wood - Computer Aided Research



Competence Centers for

**Excellent Technologies** 
















# More than 70 years of high-performance industrial applications





De Havilland Mosquito bomber, Cessna AT10, H-4 Hercules named the Spruce Goose, Giant Plane Comparison



Train bogie







2016 Toyota Setsuna EV Concept











# **Project consortium**



#### **Scientific Partners**













innovationszentrum-weiz.at

boku.ac.at

v2c2.at

tugraz.at

uni-graz.at

fh-joanneum.at

#### **Business Partners**













acstyria.com

collano.com

doka.com

dynamore.de

ejot.at

forstholzpapier.at













holzcluster-steiermark.at

ibsteiner.com

lean-mc.com

magna.com

man.eu

mattro.eu

VOLKSWAGEN



volkswagenag.com

weitzer-parkett.com

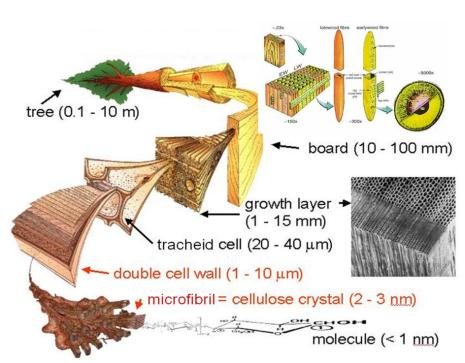


The vision of the K-Project WoodC.A.R. (**Wood** – **C**omputer **A**ided **R**esearch) is to introduce **E**ngineered **W**ood **P**roducts (EWP), **E**ngineered **W**ood **C**omponents (EWC) and wood-based materials to the mobility sector, which follows the demand for improvement of environmental and economic sustainable materials in this branch. Key for the application of EWPs and EWCs in the engineering and the development process are reliable **C**omputer **A**ided **E**ngineering (CAE) models of wooden materials exposed to dynamic and static loads. Additionally, new production technologies for shaping, joining and bonding are required. Simulation tools as well as new technologies will open new markets within and beyond the mobility sector.



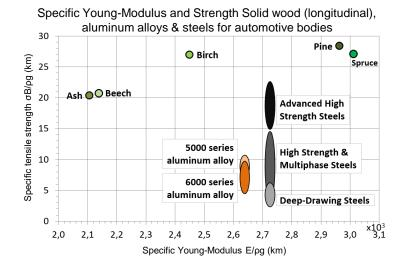
# Wood – chemistry, structure & mechanical properties

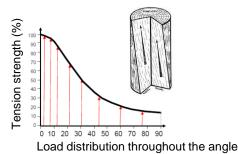




Source: The hierarchical structure of cellulose in wood. From an artwork by Mark Harrington, Copyright University of Canterbury, 1996.

Dealing with wood properties demands considering all hierarchical levels of wood structure



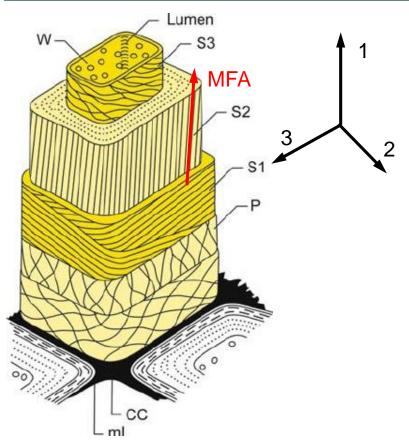




31.10.2018

# Effects of wood cell wall and chemical composition on mechanical properties





Fibre reinforced laminate: calculation of the wood cell wall elastic properties (E and G)

S2: 80% of cell wall

Orientation of cellulose micro fibrils in S2 = MFA

#### Roles of mixture

 $\theta = MFA$   $E_{1} = V_{c}^{*}E_{1c} + V_{m}^{*}E_{1m}$   $E_{2} = E_{2c}^{*}E_{2m}/(V_{c}^{*}E_{m} + V_{m}^{*}E_{2c})$   $G_{12} = G_{12c}^{*}G_{m}/(V_{c}^{*}G_{m} + V_{m}^{*}G_{12c})$ 

	C (GPa)	HC (GPa)	L (GPa)
E <sub>1</sub>	167.5	7.0	2.0
$E_2$	30.5	3.5	2.0
G <sub>12</sub>	3.0	1.8	0.8

E₁= Young's Modulus in longitudinal direction

 $E_2$  = Young's Modulus in transverse direction

 $v_{12}$  = Poisson's ratio in longitudinal direction

 $v_{21}$  = Poisson's ratio in transverse direction

m = matrix material (lignin + hemicellulose)

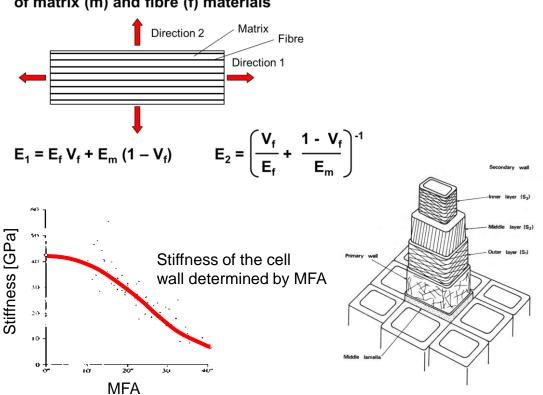
c = fibre material (cellulose)

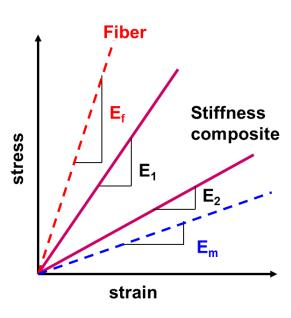
31.10.2018

# Material properties influenced by the orientation of MFA



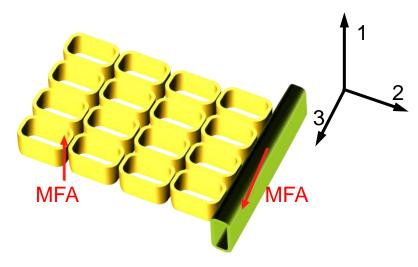
# Fiber-reinforced composites consisting of matrix (m) and fibre (f) materials





### Effects of wood anatomy on mechanical properties




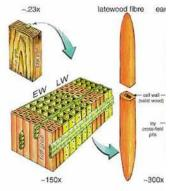


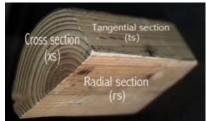
Physical and mechanical differences between tangential (2) and radial (3) direction based on MFA, geometry of cells and rays

In comparison to the cell wall, solid wood is not a fibre composite but could be understood as a composite sandwich structure.



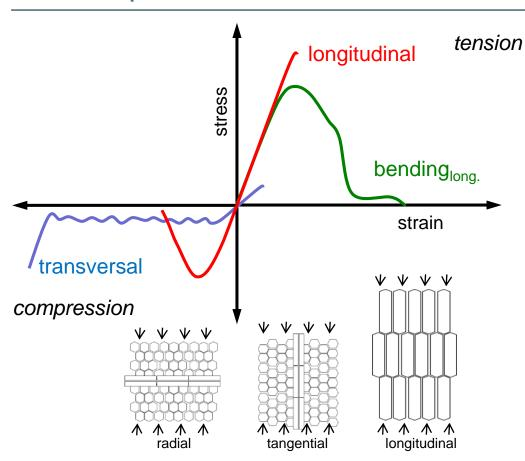






### Elastic and plastic deformation and fracture behaviour of wood





#### Tension:

- Brittle failure in longitudinal and
- transversal direction

#### Compression:

- Ductile behaviour in longitudinal
- Reduction in force to almost 0?
- Highly plastic deformation in transversal direction

#### Bending:

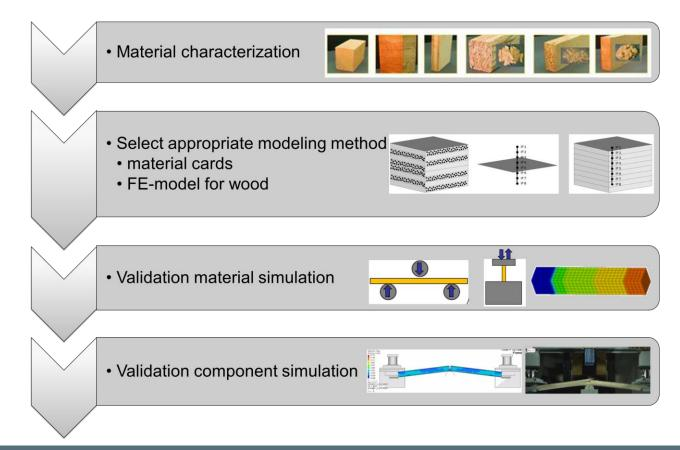
- Longitudinal: ductile behaviour until tensile strength is reached, than stepwise brittle failure
- Transversal: brittle failure due to low tensile strength perpendicular to grain

#### Shearing:

Abrupt failure in all directions

# Method development "Wood crash simulation"

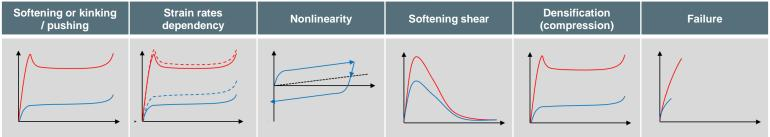




# **Material characterization and Modeling**







\*MAT\_ENHANCED\_COMPOSITE \_DAMAGE (\*MAT\_054)

\*MAT\_LAMINATED\_COMPOSIT E\_FABRIC (\*MAT\_058)

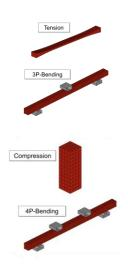
\*MAT\_WOOD (\*MAT\_143)

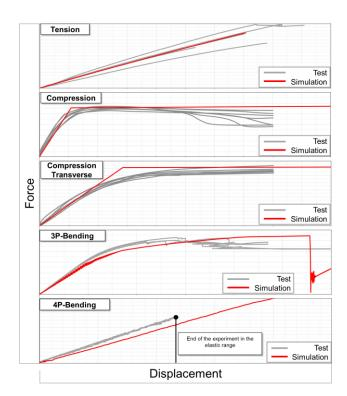
\*MAT\_LAMINATED\_FRACTURE \_DAIMLER\_CAMANHO (\*MAT\_262)

\*MAT\_LAMINATED\_FRACTURE \_DAIMLER\_PINHO (\*MAT\_261)

#### **Validation Material Simulation**







#### Tension:

- Quite good results in elastic region
- ToDo: Failure behaviour

#### **Compression:**

- Good results in simulation
- No failure on compression simulation

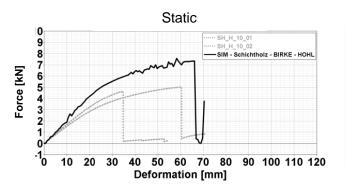
#### Bending:

- ➢ 3P-Bending: ductile behaviour until tensile strength is reached, than stepwise failure on the tension side
- > 4P-Bending: no shear failure

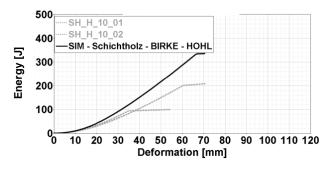


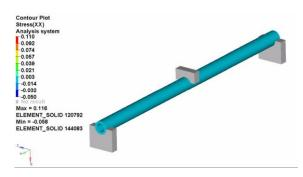
# **Validation Component Simulation**





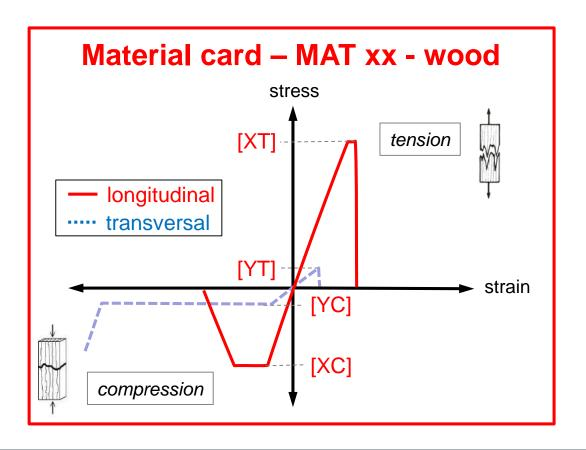






- · No consideration of the adhesive
- The laminated wood composite is significantly overestimated in terms of energy absorption up to the component failure in the simulation, since the lower adhesive rigidity compared to wood is not taken into account
- Due to the very simplified material modeling, the progressive damage after crack initiation in solid wood can not be reproduced





#### Conclusio



- FE material simulation of wood and wood composites for complex structures under crash loading can be performed with standard material cards
- Further significant improvements can be achieved by additional adjustments to the material model with respect to the failure and damage model as well as strain rate effects
- Functional structural components, in terms of basic function to the initial failure can be designed and evaluated in an early vehicle development phase

Joining technology plays a major role and must be considered especially in plywood and wood

composites





The K-Project WoodC.A.R. – Computer Aided Research is funded within the scope of COMET - Competence Centers for Excellent Technologies by BMVIT, BMDW and the federal states Styria and Tyrol. The program COMET is managed by the FFG.



Competence Centers for

Excellent Technologies















# www.woodcar.eu

# Team – COMET K-Projekt WoodC.A.R.



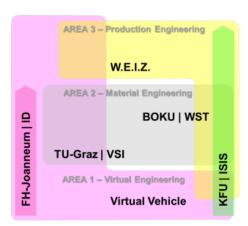
# Contact:

# Consortium management





# Scientific management



http://www.woodcar.eu/







#### Mag. (FH) Bernadette Karner Prok. Mag. Stefan Haidinger

Energy and Innovation Centre of Weiz Franz-Pichler-Straße 30, 8160 Weiz, Austria Phone: +43 (0) 3172 603-1123; +43 (0) 3172 603-1125

Email: woodcar@innovationszentrum-weiz.at

\_\_\_\_

#### Priv.-Doz. Dr. Ulrich MÜLLER

University of Natural Resources and Life Sciences, Vienna Konrad-Lorenzstraße 24, 3430 Tulln, Austria

Phone: +43 (1) 47654-4252 Email: ulrich.mueller@boku.ac.at

#### DI (FH) Thomas Jost

VIRTUAL VEHICLE Research Center Inffeldgasse 21/A, 8010 Graz, Austria

Phone: +43 (0) 316 873-9075 Email: thomas.jost@v2c2.at

#### Dr. Florian Feist

Vehicle Safety Institute Inffeldgasse 23/I, 8010 Graz, Austria

Phone: +43 (0) 316 873-30312 Email: florian.feist@tugraz.at